
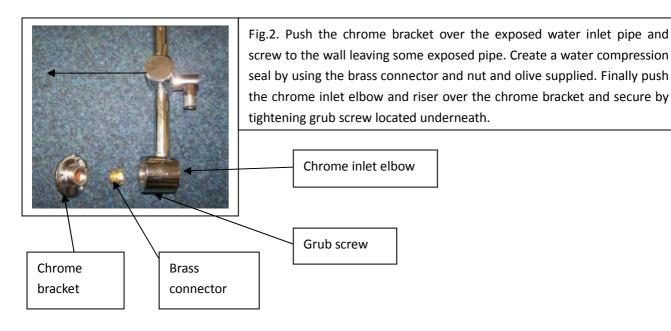
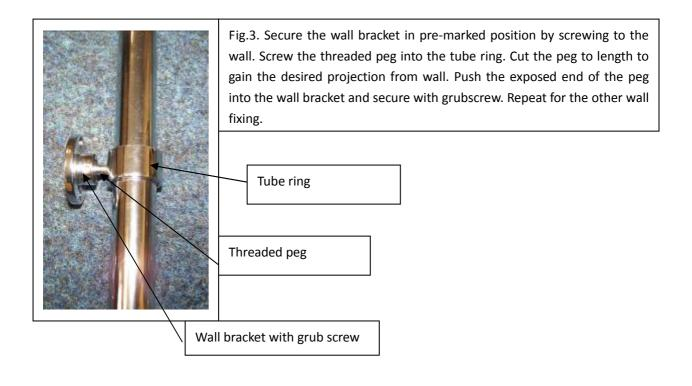
Shower kit installation guide.



- 1. Mark out the positions required for the mixed water inlet elbow, and the adjustable wall fixing brackets.
- 2. To install the mixed water inlet elbow please see figure 2.
- 3. Connect the tubes together as shown in diagram, and fix adjustable brackets see figure 3.
- 4. Connect the shower hose and handset to the handset outlet using the rubber washers.
- 5. Connect the fixed shower head to the outlet using rubber washer.
- 6. Check for leaks.





Customer care Helpline – 01282 446789