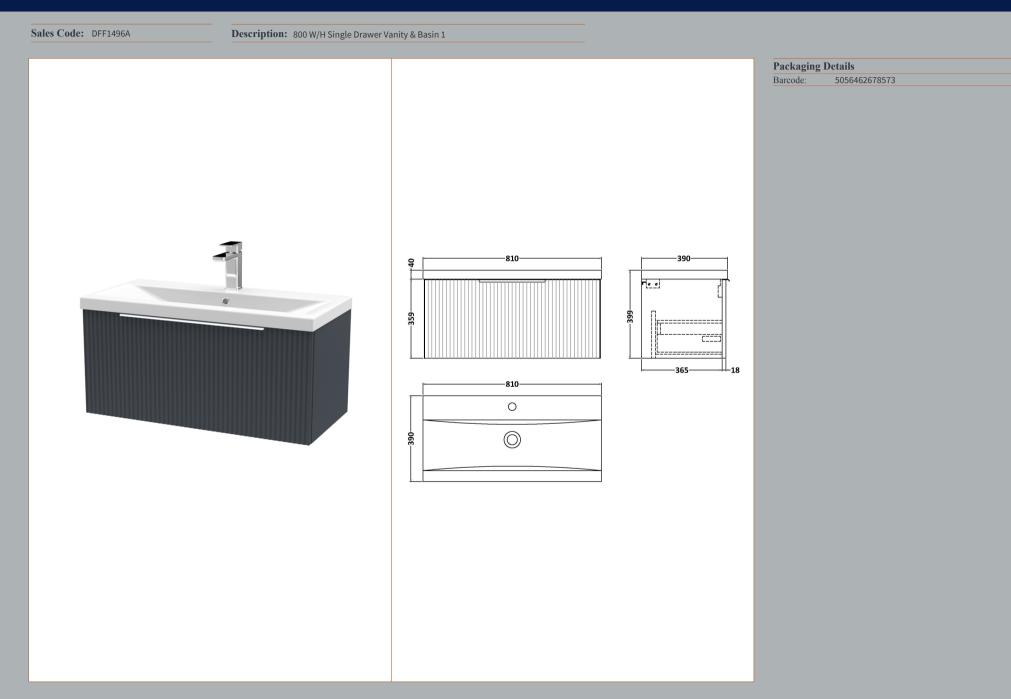
TECHNICAL DATA SHEET

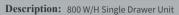





TECHNICAL DATA SHEET

ROXOR

Sales Code: FLU1496





		1,	
359		36	
1.5—	797	L1.5	365

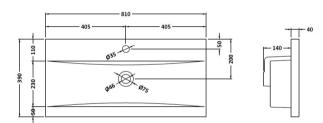
Product Dimensions	
Height (mm):	359
Width (mm):	800
Depth (mm):	383
Nett Weight (kg):	17.5
Packaging Dimensions	
Height (mm):	380
Width (mm):	820
Depth (mm):	405
Gross Weight (kg):	18
Packaging Data	
Box Colour:	Brown Cardboard Box - Printed
Box Qty:	0
Label Size:	0 x 0
Label Colour:	Not Applicable
Label Qty:	0
Outer Box Dimensions (If A	Applicable)
Height (mm):	
Width (mm):	
Depth (mm):	
Gross Weight (kg):	
Barcode:	5056462661063
Product Details	
Country of Origin:	China
Fitting Instruction:	Yes
CE & UKCA:	
FSC Certified Materials:	Yes
Colour:	Satin Anthracite
Construction Method:	Cam & Wood Dowel
Construction Type:	Rigid
Cabinet Finish:	MFC Painted Gloss
Fascia Finish:	Mdf Painted Gloss
Cabinet Thickness (mm):	16
Fascia Thickness (mm):	18
Drawer Included:	Yes
Drawer Type:	80mm High Metal S/C Inc Galler
No of Shelves:	0
Hinge Type:	Not Applicable
Hinge Included:	No
Adjustable Legs:	No, Not Required
Fixings Included:	Yes
Handle Style:	Modern
Waste Shroud:	Yes
Handle Included:	Yes, Supplied
Handle Type:	D-Shape

ROXOR

Sales Code: NVM015

Description: 800 Mid Edged Basin 1 Th





Product Dime	ensions			
Height (mm):	0	0 0 0		
Width (mm):	0			
Depth (mm):	0			
Nett Weight (kg)): 15			
Packaging Di	mensions			
Height (mm):	210	210 410 830		
Width (mm):	410			
Depth (mm):	830			
Gross Weight (k	15			
Packaging Da	ita			
Box Colour:	Brown Cardboard Box			
Box Qty:	0			
Label Size:	0 x 0			
Label Colour:	White Label	White Label		
Label Qty:	0	0		
Outer Box Di	mensions (If Applicable)			
Height (mm):				
Width (mm):				
Depth (mm):				
Gross Weight (k	g):			
Barcode:	5055369043422			
Product Detai	ils			
Country of Origi	in: China			
Fitting Instructio		No		
Certification: Cl	E & UKCA: No WRAS: N/A WRAS No: N/A			
Product Material	l: Vitreous China	, , ,		
Fixing Supplied:	: No			
Pans/Bidets:	Trap Style: Not Applicable Includes Seat: Not Appli	icable		
Seats:	Seat Type: Not Applicable Material: Not Applicable	e		
	Function: Not Included Hinge Type: Not Relevant			
	Hinge Material: Not Applicable			
Cisterns:	Operating Type: Not Applicable Fittings: None Include	ad		
Cisterns.	Lever Type: Not Applicable			
Basins:	Tap Hole: One Taphole Chain Stay Hole: No			
	Template: Not Required Waste Type Req: Slotted			
	Overflow Inc: Not Applicable Overflow Cover: Yes			
	Inner Bowl Depth (mm): 125mm			