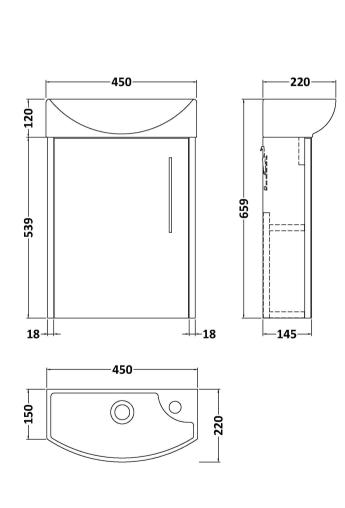
ROXOR

Sales Code: JNU2361L Description: 440 Wh 1-Door Unit & 1Th Basin Lh



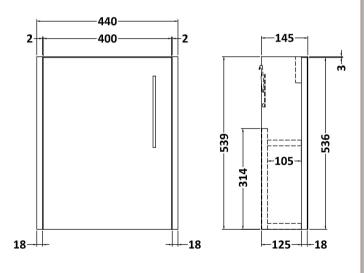


Packaging Details

Barcode: 5056462674162

Sales Code: MOJ2361 Description: 440 Single Door Wall Hung Unit





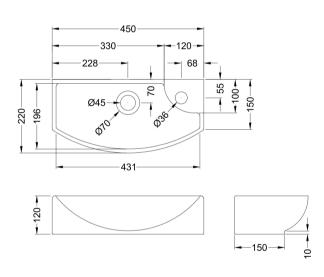
Product Dimensions	
Height (mm):	539
Width (mm):	440
Depth (mm):	145
Nett Weight (kg):	6.5
Packaging Dimensions	
Height (mm):	460
Width (mm):	410
Depth (mm):	235
Gross Weight (kg):	7.2
Packaging Data	
Box Colour:	Brown Cardboard Box
Box Qty:	1
Label Size:	50 x 100
Label Colour:	White Label
Label Qty:	2
Outer Box Dimensions (If A	Applicable)
Height (mm):	,
Width (mm):	
Depth (mm):	
Gross Weight (kg):	
Barcode:	5056462659657
Product Details	
Country of Origin:	United Kingdom
Fitting Instruction:	No
CE & UKCA:	N/A
FSC Certified Materials:	Yes
Colour:	Monument Grey
Construction Method:	Cam & Wood Dowel
Construction Type:	Rigid
Cabinet Finish:	MFC Smooth Matt
Fascia Finish:	MFC Smooth Matt
Cabinet Thickness (mm):	18
Fascia Thickness (mm):	18
Drawer Included:	No
Drawer Type:	Not Applicable
No of Shelves:	1
Hinge Type:	95 Degree Clip-On Soft Close
Hinge Included:	Yes, Supplied
Adjustable Legs:	No, Not Required
Fixings Included:	Yes
Handle Style:	Modern
Waste Shroud:	Not Applicable
Handle Included:	Yes, Supplied

D-Shape

Handle Type:

Sales Code: NBV160 Description: Basin Lh 1Th 450 X 220 X 120





Product Dime	nsions
Height (mm):	120
Width (mm):	450
Depth (mm):	220
Nett Weight (kg)	6.3
Packaging Dir	nensions
Height (mm):	150
Width (mm):	240
Depth (mm):	475
Gross Weight (kg	g): 6.8
Packaging Dat	ta
Box Colour:	Brown Cardboard Box
Box Qty:	1
Label Size:	100 x 50
Label Colour:	White Label
Label Qty:	2
Outer Box Dir	mensions (If Applicable)
Height (mm):	
Width (mm):	
Depth (mm):	
Gross Weight (kg	s):
Barcode:	5055275890592
Product Detai	ls
Country of Origin	n: China
Fitting Instruction	
Certification: CE	& UKCA: WRAS: WRAS No:
Product Material:	Vitreous China
Fixing Supplied:	Not Applicable
Pans/Bidets:	Trap Style: Not Applicable Includes Seat: Not Applicable
r ans/bluets.	Trap Style: Not Applicable Includes Seat: Not Applicable
Seats:	Seat Type: Not Applicable Material: Not Applicable
seats.	Function: Not Applicable Hinge Type: Not Applicable
	Hinge Material: Not Applicable
Cisterns:	Operating Type: Not Applicable Fittings: Not Applicable
	Lever Type: Not Applicable
D .	T 11 0 T 1
Basins:	Tap Hole: One Taphole Chain Stay Hole: No
	Template: Not Required Waste Type Req: Unslotted
	Overflow Inc: No Overflow Cover: No
	Inner Bowl Depth (mm): 90mm