
PRODUCT DATA SHEET





PRODUCT CODE

TS689ST

RANGE

30NE6

DESCRIPTION

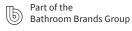
30NE6 Ceiling Shower Arm 200mm Stainless Slate

WEBSITE LINK Click Here

CATEGORY	Brassware		
WARRANTY DETAILS	15 Years		
COLOUR	Slate		
FINISH APPLICATION	PVD		
PRIMARY MATERIAL	316 Stainless Steel		
INSTALL TYPE	Ceiling Mounted		
PRODUCT WIDTH MM	60		
PRODUCT HEIGHT MM	60		
PRODUCT LENGTH MM	224		
PRODUCT NET WEIGHT KG	0.34		

SPOUT PROJECTION	200
INLET CONNECTIONS THREAD	G1/2"
WASTE INCLUDED	No
ANTI-SCALD	No
ENERGY SAVING	No
SHOWER HOSE & HANDSET ARE INCLUDED	No

PRESSURE (BAR)	0.2	0.5	1	2	3	4	5
PRIMARY FLOWRATE							
HANDSET FLOWRATE							
MASSAGE FLOW RATE							
AIR FLOW RATE							
WIRE FLOW RATE							
WATERFALL FLOW RATE							
MIST FLOW RATE							
HANDSPRAY FLOW RATE							

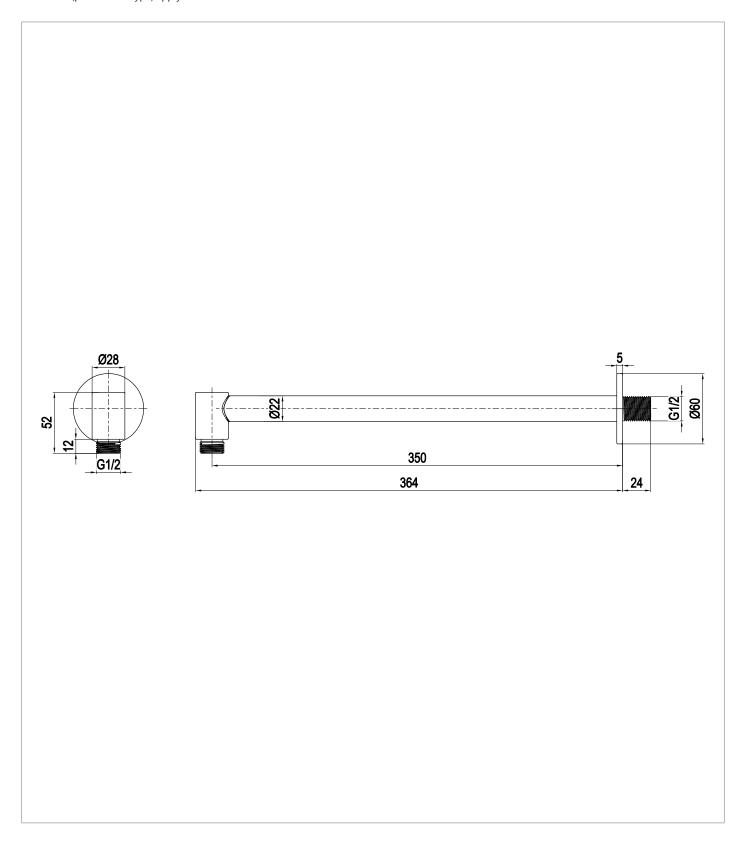




TECHNICAL DIMENSIONS

Dimensions in mm unless otherwise specified.

Tolerances (per material type) apply.





SPARES LIST

Only the parts labelled are available as spares.					